

3-in-1 Solution for Document Collaboration, Website Content Management, and Portalbased Web Reports

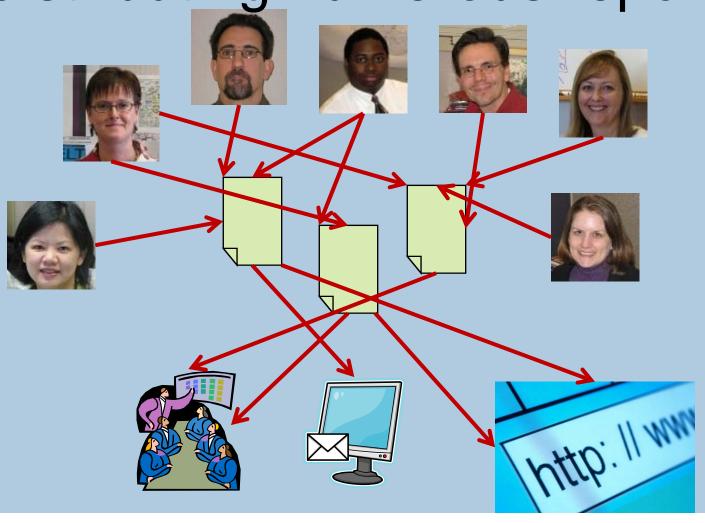
Edward Schaefer
Senior Applications Developer
Enrollment & Marketing Research

Preface

- EMR department of Enrollment
 Management & Marketing division; over
 200 staff including IR
- This presentation is "GREEN"
- I like to use Animation, but not overly use
- This is the only bullet point portion of presentation

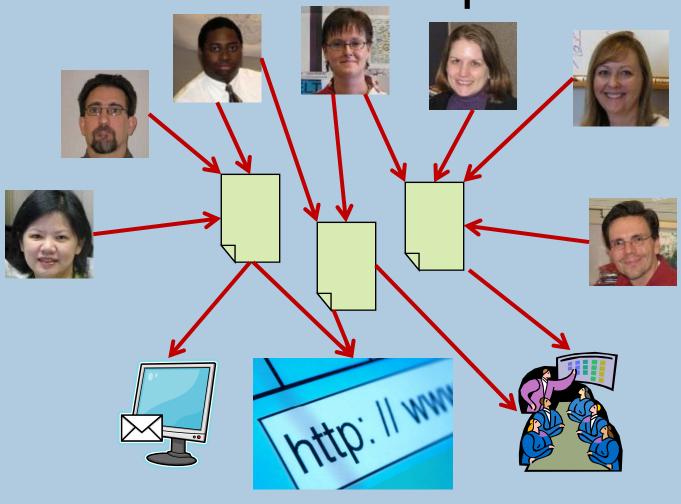


We in EMR are creating and distributing numerous reports

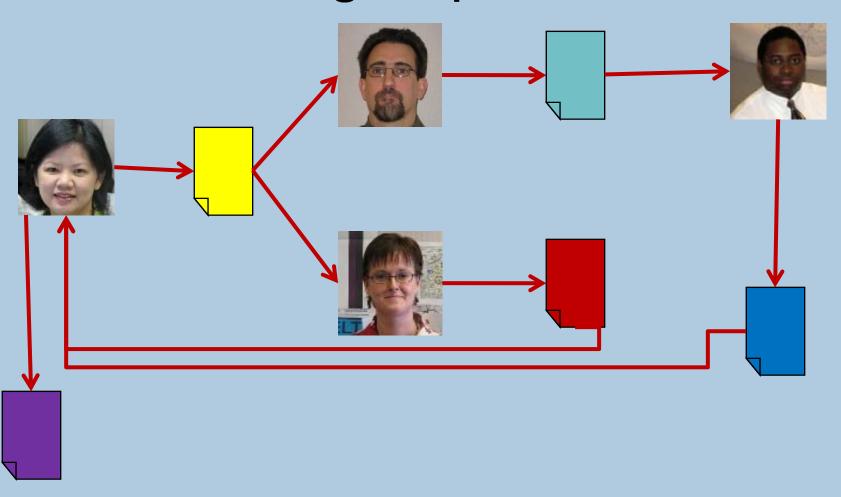




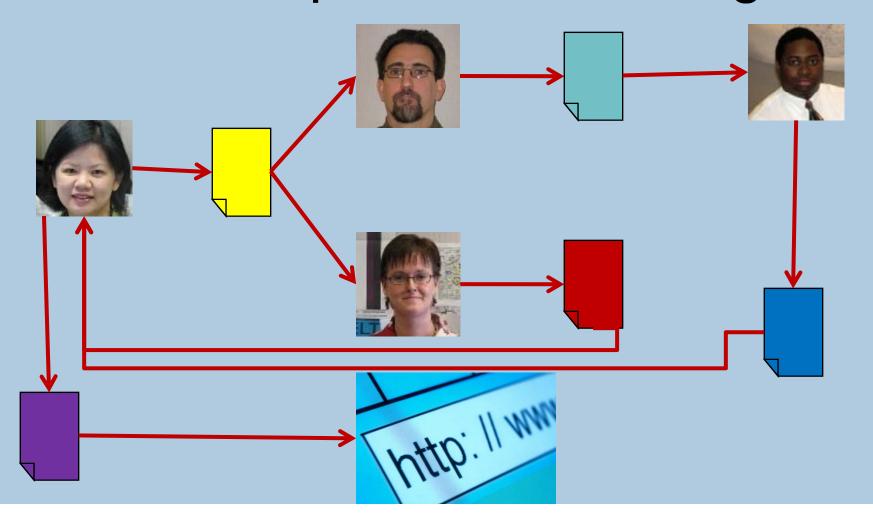
You're trying to simplify and coordinate this process



Multiple report versions exist and sharing requires tech skills

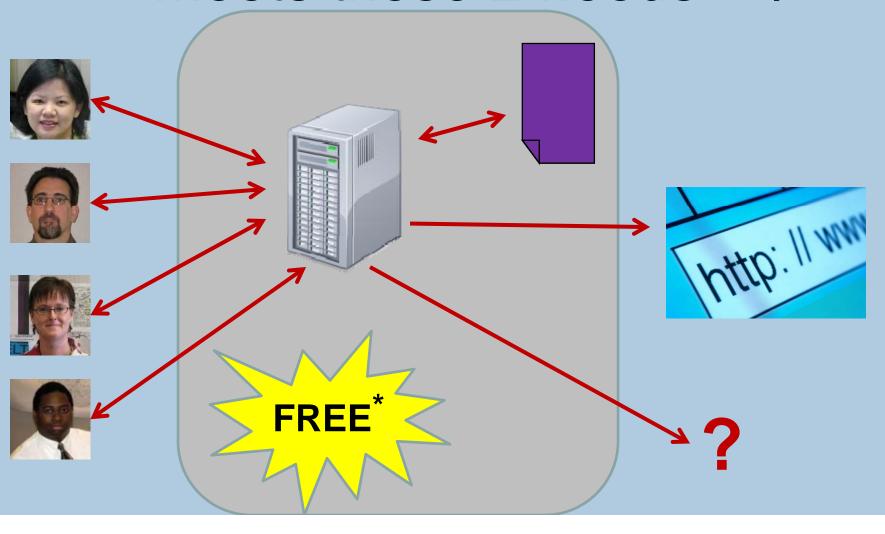


Track latest version and easily share reports with colleagues





Microsoft SharePoint Services meets these 2 needs + 1

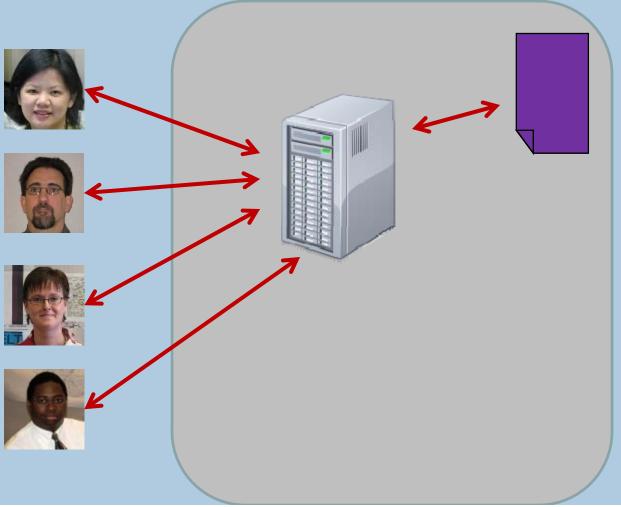




Component	Minimum	Recommended
Processor	2.5 gigahertz (GHz)	Dual processors that are each 3 GHz or faster
RAM	1 gigabyte (GB)	2 GB
Disk	NTFS file system-formatted partition with a minimum of 3 GB of free space	NTFS file system-formatted partition with 3 GB of free space plus adequate free space for your Web sites
Drive	DVD drive	DVD drive or the source copied to a local or network-accessible drive
Display	1024 × 768	1024 × 768 or higher resolution monitor
Network	56 kilobits per second (Kbps) connection between client computers and server	56 Kbps or faster connection between client computers and server
Operating System	Windows Server 2003, Standard Edit Windows Server 2003, Enterprise Ed Windows Server 2003, Datacenter Ed Windows Server 2003, Web Edition	lition

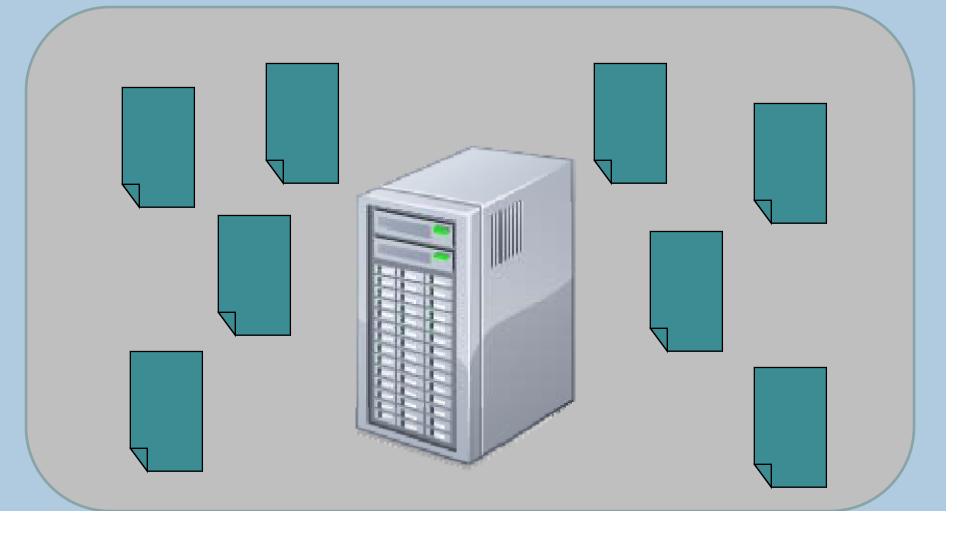


Collaborate and share working documents with colleagues

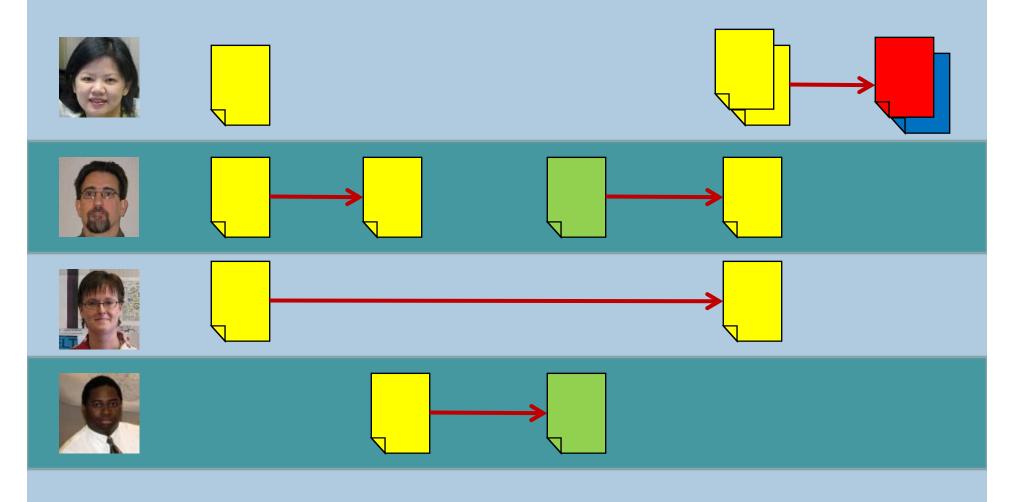




Central location for all working documents

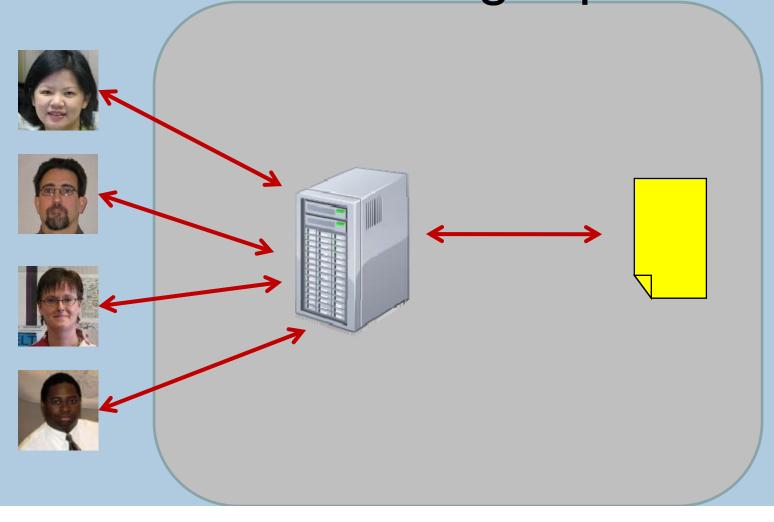


Past attempts to share documents were difficult





SharePoint provides the single area for all working reports



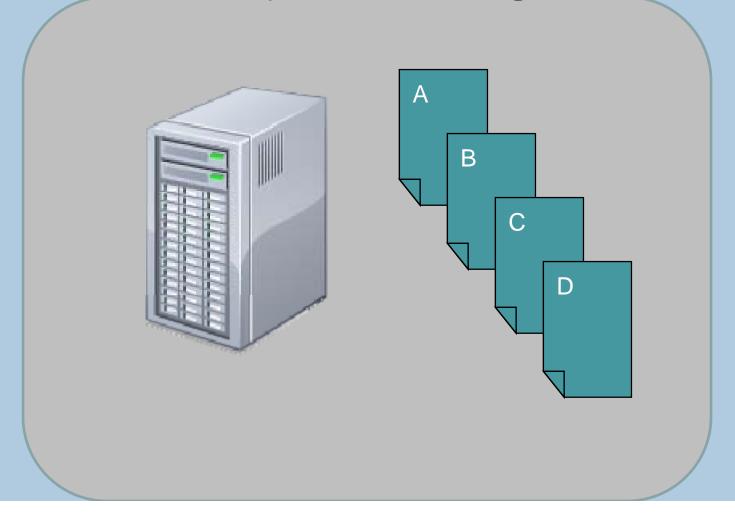


SharePoint provides the single area for all working reports

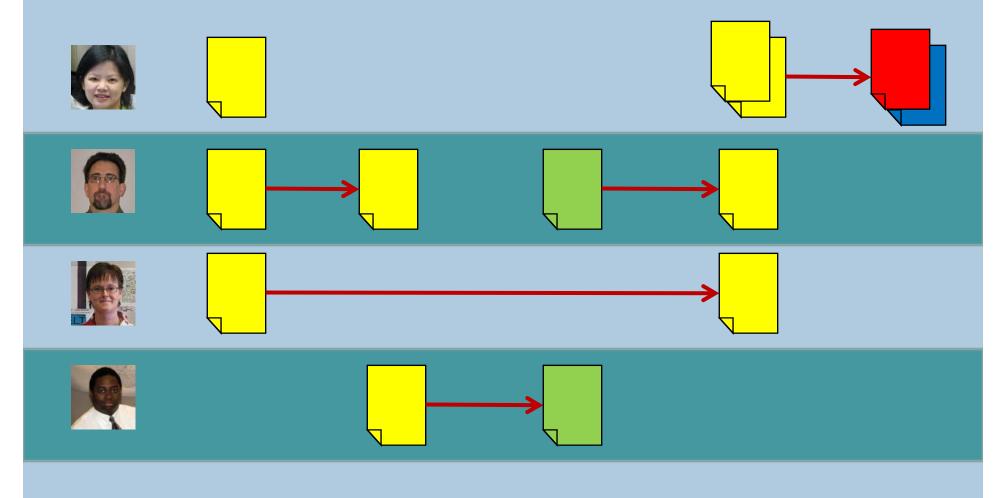
F	Resource administration for EMR web page, both for resources within and outside of the Market Matrix.									
]	New Document 🌛 Upload Documen	ıt 🍱 New Folder 📆 Filter							
نے	Гуре	DisplayName	Name	ResourceOwner_Name	ResourceOwner_Name Modified					
ı		Count = 798								
U	N	11 Catholics Com arison	11 Catholics Comparison	Judah Viola	6/25/2008 12:10 PM					
•	人	2005 Freshmen Academic Prep Profile	2005_QUALITY INDICATORS	Tracy Mohr	3/14/2008 1:13 PM					
		2005 IBHE Bachelors - draft	2005 IBHE Bachelors Report 042307 TM	Tracy Mohr	5/3/2007 10:16 AM					
ľ	人	2005 IBHE Bachelors Report	2005 IBHE Bachelors Report_05012007_Final4JointCouncil	Tracy Mohr	3/14/2008 1:16 PM					
			ACT1	Rina Bongsu	4/16/2007 3:46 PM					
			ACT2	Rina Bongsu	1/30/2007 2:03 PM					
	7	2005 Search: PSAT	PSAT	Rina Bongsu	2/16/2007 2:51 PM					
•	人	2005-06 Graduating Seniors Profile	Profile of 2005-06 Graduating Seniors_TMfinal	Tracy Mohr	3/14/2008 1:22 PM					
•	人	2006 Top 10 Private & Catholic Universities	Fall2006_TopTen	Rina Bongsu	1/17/2007 10:07 AM					
		2006-07 Profile of Graduating Seniors	Profile of 2006-07 Graduating Seniors_TMfinal	Tracy Mohr	9/27/2007 3:31 PM					
	人	2007 Big Shoulders Students	BigShoulders_2007_TM121107	Tracy Mohr	5/6/2008 10:59 AM					
	Z.	2007 Freshmen Academic Prep Profile	2007_QUALITY INDICATORS_0208FNL_TM	Tracy Mohr	3/14/2008 1:14 PM					



Versioning controls to track history of changes

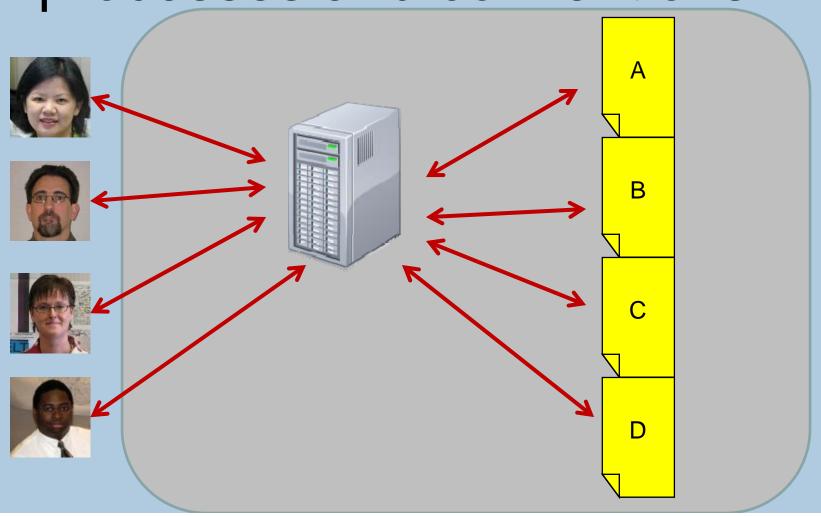


Lack of standard tracking processes and conventions





SP provides standardize processes and conventions





We now have standardize processes and conventions

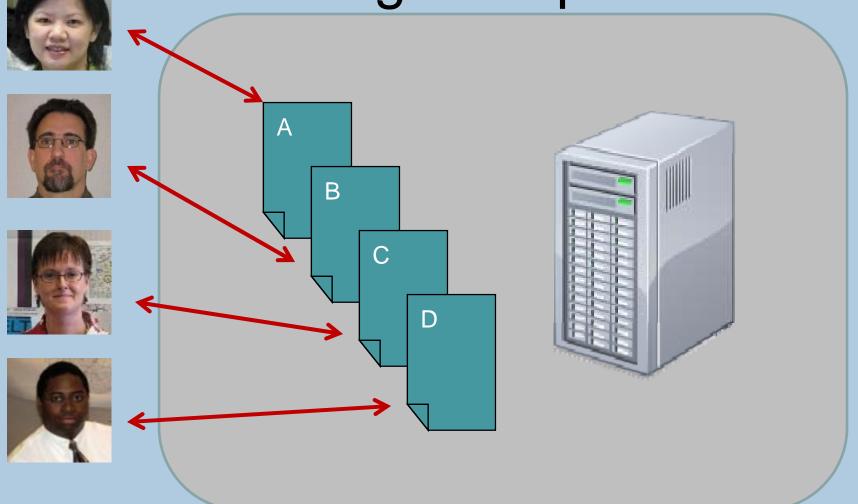
EMR SP Web Site

Versions saved for EMR_degree trends 1995-2005_053107_SM.ppt

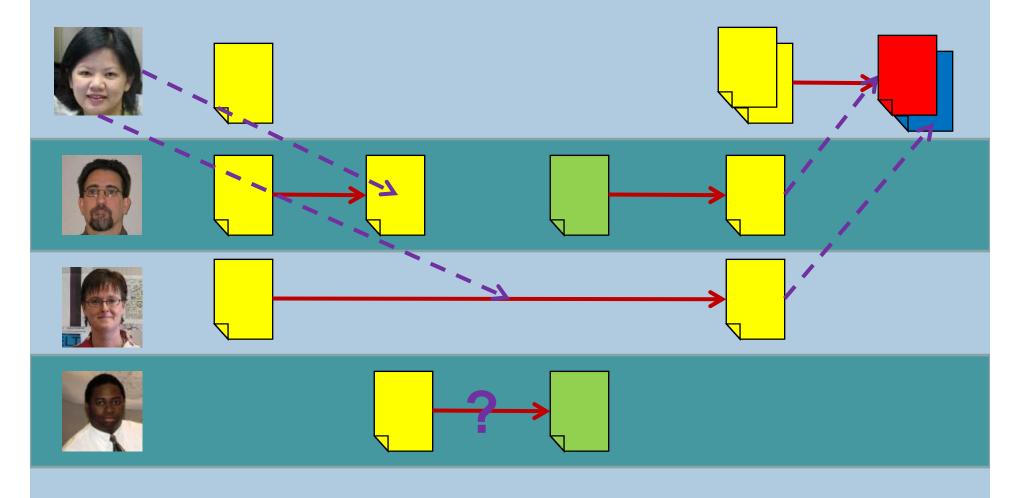
ersions are currently enabled for this document library.

X Delete Previous Versions Go Back to Document Library											
No.	Modified ↑	Modified By	Size Comments								
5	6/13/2007 4:10 PM	EMR\tmohr3	1.4 MB								
4	6/13/2007 3:49 PM	EMR\smorgent	1.4 MB								
3	5/31/2007 5:29 PM	EMR\smorgent	1.4 MB								
2	5/31/2007 5:17 PM	EMR\smorgent	1.3 MB								
1	5/15/2007 3:04 PM	EMR\smorgent	1.3 MB								

Track who is and has been working on report

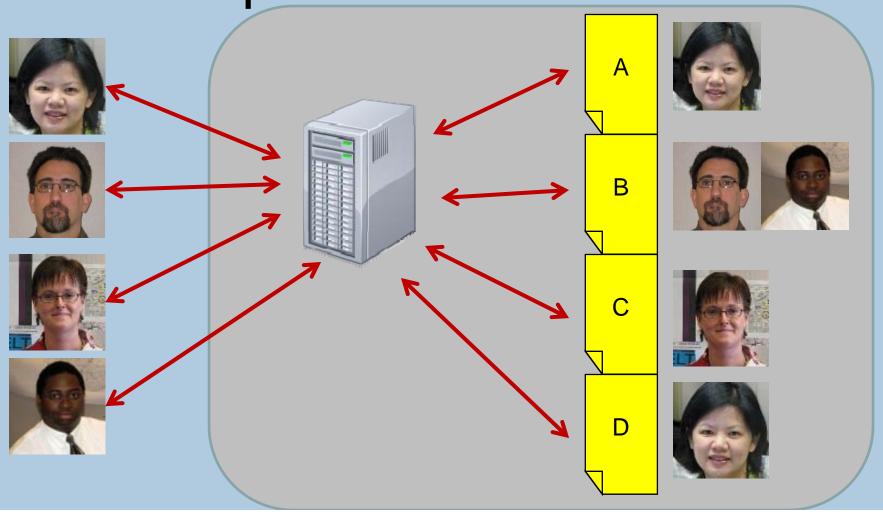


Manual process to track who has it or who had it





SharePoint tracks current and previous users





SharePoint tracks current and previous users

EMR SP Web Site

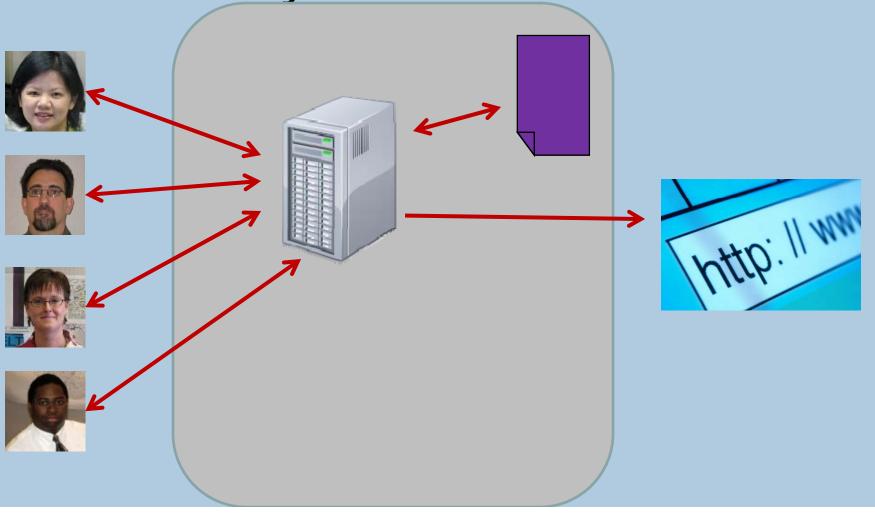
Versions saved for EMR_degree trends 1995-2005_053107_SM.ppt

Versions are currently enabled for this document library.

X Dele	te Previous Versions Go Back to Document Library			
No.	Modified ↑	Modified By	Size	Comments
5	6/13/2007 4:10 PM	EMR\tmohr3	1.4 MB	
4	6/13/2007 3:49 PM	EMR\smorgent	1.4 MB	
3	5/31/2007 5:29 PM	EMR\smorgent	1.4 MB	
2	5/31/2007 5:17 PM	EMR\smorgent	1.3 MB	
1	5/15/2007 3:04 PM	EMR\smorgent	1.3 MB	



Post the final version of a report to your web site



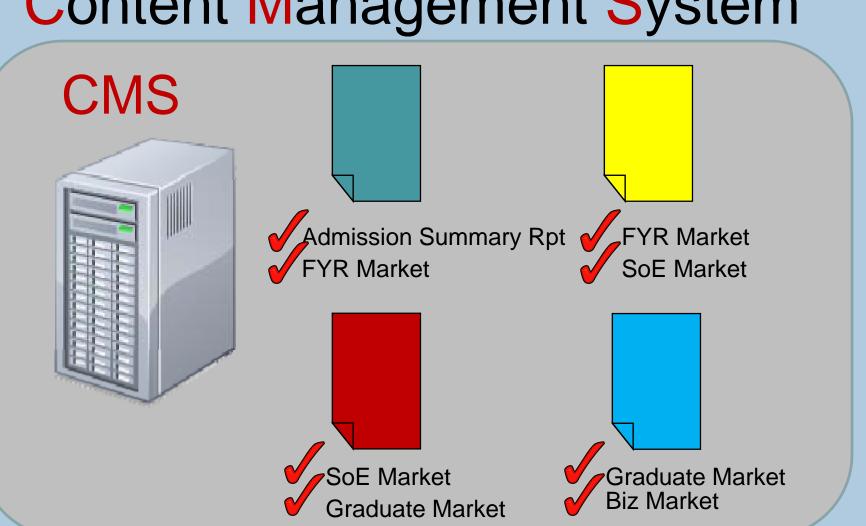
All ready tracking documents in SharePoint

Resource administration for EMR web page, both for resources within and outside of the Market Matrix.

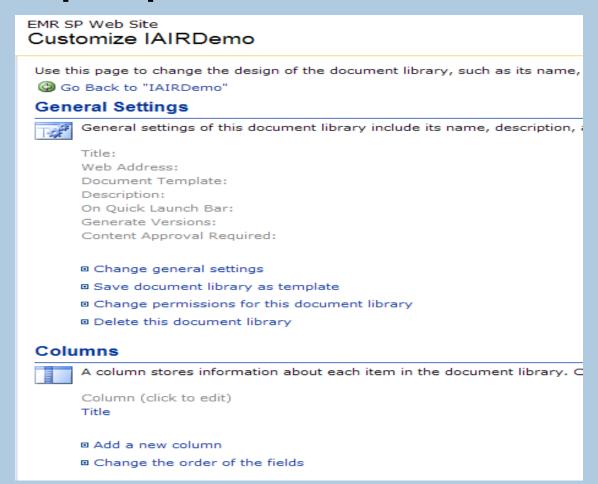
	New Document Dupload Document New Folder Filter										
Type DisplayName		Name	ResourceOwner_Name Modified		& Modified By Checked Out To						
	Count = 798										
×	11 Catholics Comparison	11 Catholics Comparison	Judah Viola	6/25/2008 12:10 PM	Aman Mehta						
乙	2005 Freshmen Academic Prep Profile	2005_QUALITY INDICATORS	Tracy Mohr	3/14/2008 1:13 PM	Tracy Mohr						
	2005 IBHE Bachelors - draft	2005 IBHE Bachelors Report 042307 TM	Tracy Mohr	5/3/2007 10:16 AM							
乙	2005 IBHE Bachelors Report	2005 IBHE Bachelors Report_05012007_Final4JointCouncil	Tracy Mohr	3/14/2008 1:16 PM	Tracy Mohr						



Modifications to SP to create a Content Management System



Modify SharePoint document list properties interface





Document list properties are inadequate for CMS



Creating CMS requires NO

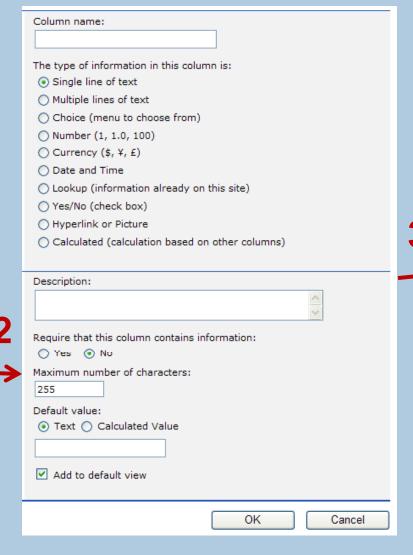
CODING



Columns

A column stores information about each Column (click to edit) Title ■ Add a new column

Change the order of the fields



Columns



A column stores information about

Column (click to edit)

FileName

ResourceURL

DisplayName

Unavailable

ResourceOwner_Name

ResourceOwner Email

ResourceGroup_All

ResourceGroup CTI

ResourceGroup_KGSB

ResourceGroup_LAS

ResourceGroup Law

ResourceGroup_SOE

ResourceGroup SNL

ResourceGroup Transfer

ResourceGroup UG

Industry_Market

Industry Prospects

Industry_AppsAdmits

Industry_Enrolled

Industry_Alumni

TargetMarket Market

TargetMarket_Prospects

TargetMarket AppsAdmits

TargetMarket Enrolled

TargetMarket_Alumni

Competition Market

Competition_Prospects

Competition_AppsAdmits

Competition Enrolled

Competition_Alumni

Profile_Market



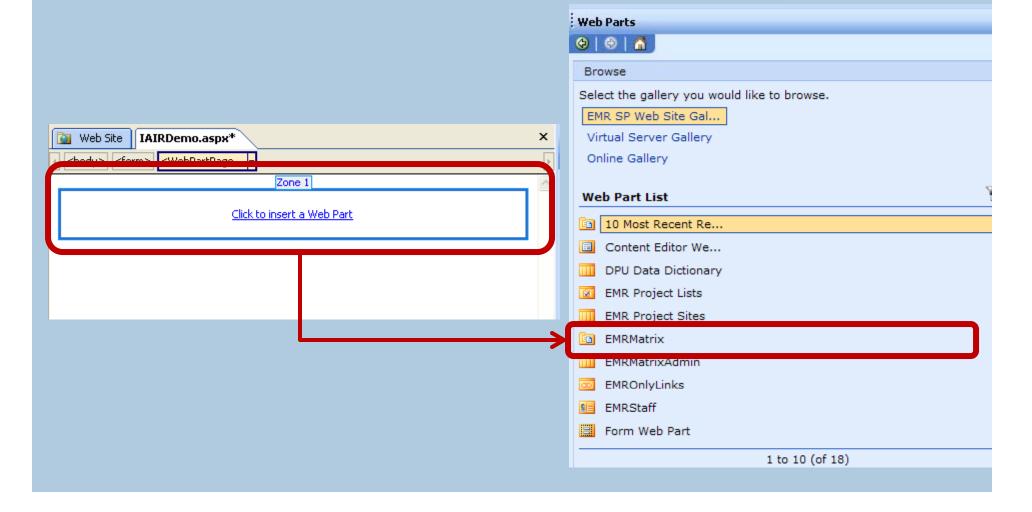
Use FrontPage or Visual Studio to manage web page





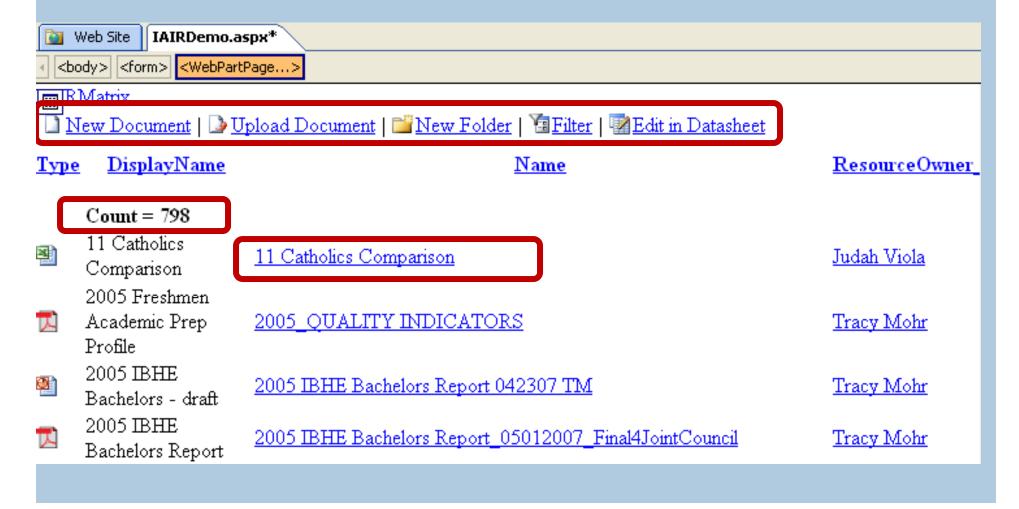


Data View web parts provide access to SP lists



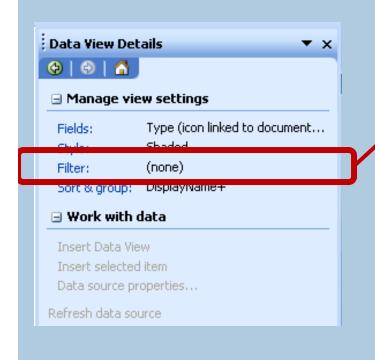


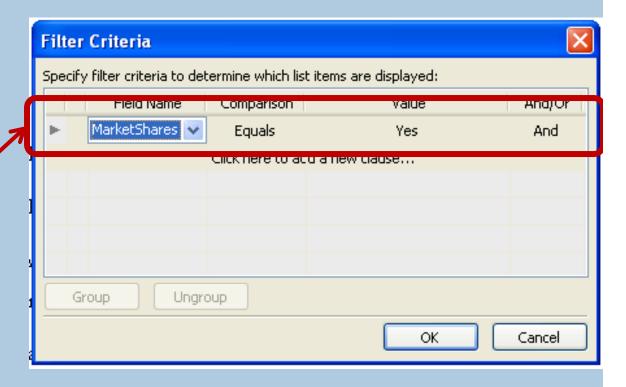
Data View web parts provide access to SP lists





Data View properties provide means to control look





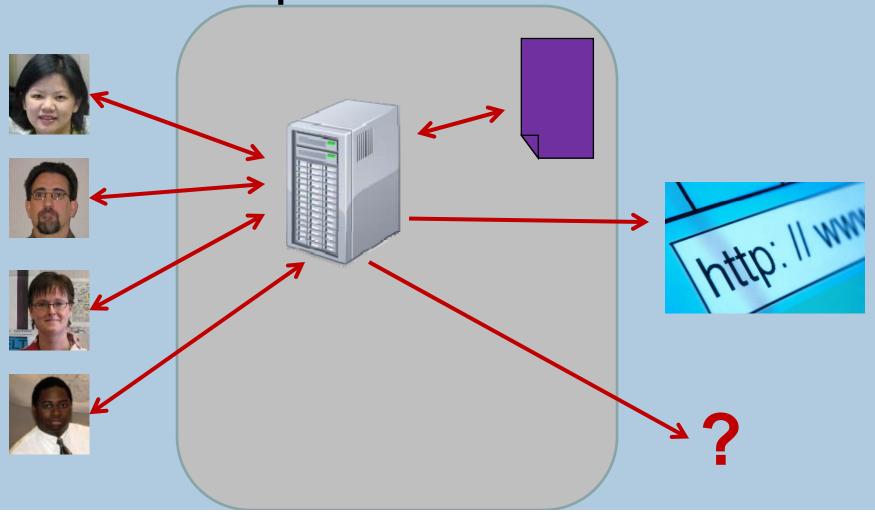


Data View properties provide means to control look

<u> </u>	Web Site IAIRDemo.aspx*												
RMatrix													
Туре	<u>DisplayName</u>	<u>Name</u>	ResourceOwner_Nam	e Modified	Modified By (
	Count = 70												
区	Issue /2_What goes into the US News Rankings_092208-sm	Issue72_What goes into the US News Rankings_092208-sm	<u>Liz Sanders</u>	11/3/2008 11:24 AM	Rikin Shah								
囥	Issue73_DePaul's USNWR Rankings on Components_101308_SM	Issue73_DePaul's USNWR Rankings on Components_101308_SM	<u>Liz Sanders</u>	11/3/2008 11:27 AM	Rikin Shah								
瓦	MS#01: Largest Catholic University	Issue1_DePaul the nations largest Catholic university	<u>Liz Sanders</u>	10/15/2008 4:22 PM	<u>^</u>								
瓦	MS#02: 9th Largest National Private University	Issue2_DePaul the 9th largest national private university	<u>Liz Sanders</u>	10/15/2008 4:23 PM	<u>*</u>								
瓦	MS#03: 8th Most Requested University in	Issue3_DePaul the 8th Most Requested University	<u>Liz Sanders</u>	12/12/2006 4:17 PM	Dimple Shah								



SharePoint provided one unexpected benefit...



Computing

and Digital

...dynamic web-based reporting and portal functionality



0.0%

Create data views to database tables easy within SharePoint

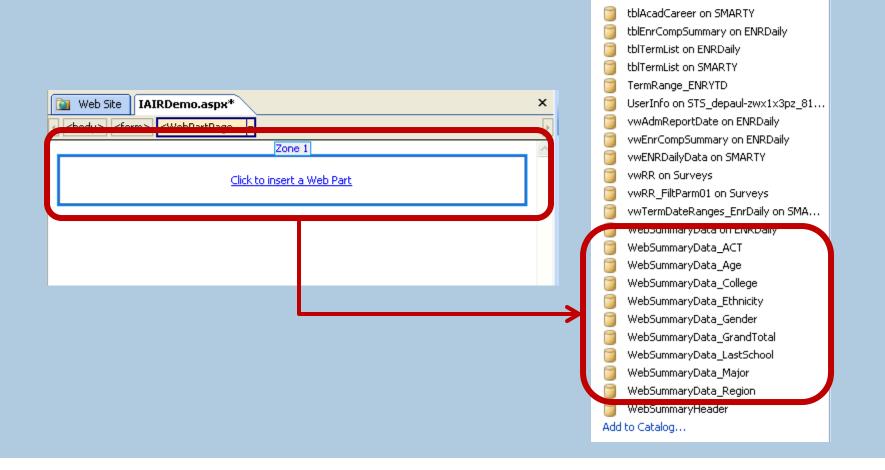


	Inquiries						Applications			Admits				Deposits			
	Final	YTD	Current	%	Final	YTD	Current	%	Final	YTD	Current	%	Final	YTD	Current	%	
Unduplicated Total	3,003	1,626	2,977	83.1%	393	306	151	-50.7%	38	43	35	-18.6%	10	9	8	-11.1%	
Rates					13.1%	18.8%	5.1%		9.7%	14.1%	23.2%		26.3%	20.9%	22.9%		
College Inquiries						Anni	ications				dmits			De	posits		
	Final YTD Current %				Final		Current	9/0	Final	YTD		9/0	Final	YTD	Current	9/0	
Commerce Rates		431	526	22.0%	105 14.4%	88	43 8.2%	-51.1%	9		2 9	-25.0%	4		2	-33.3%	
Communication Rates	195	87	167	92.0%	15 7.7%	15 17.2%	16 9.6%	6.7%		20.09	3 4 6 25.0%		0.0%	_	1 25.0%	0.0%	
Computing	365	252	352	39.7%	58	42	20	-52.4%	3	;	3 2	-33.3%	1	1	1	0.0%	



Manipulate layout with FP or VS – again, NO CODING

Database Connections (23)





Manipulate layout with FP or VS – again, NO CODING

Advanced user interface for filtering

Term

To view prior reports dates, click here.

11/5/2008 (Wednesday) 11/4/2008 (Tuesday) 11/3/2008 (Monday)

10/31/2008 (Friday) 10/30/2008 (Thursday) 10/29/2008 (Wednesday)

(Items 1 to 6) Next

Modify Shared Page ▼

Report Date

▼ Winter 2009 ▼ Refresh Print

HOME ABOUT EMR CONTACT EMR

Good Afternoon, Ed Schaefer

Enrollment & Marketing Research

ADMISSION SUMMARY - CURRENT

For questions regarding the Admission Summary, please contact Alim Ray.

Current Freshmen Report for 2008-2009 Winter Quarter

 Current:
 11/5/2008

 Year-to-Date (YTD):
 11/2/2007

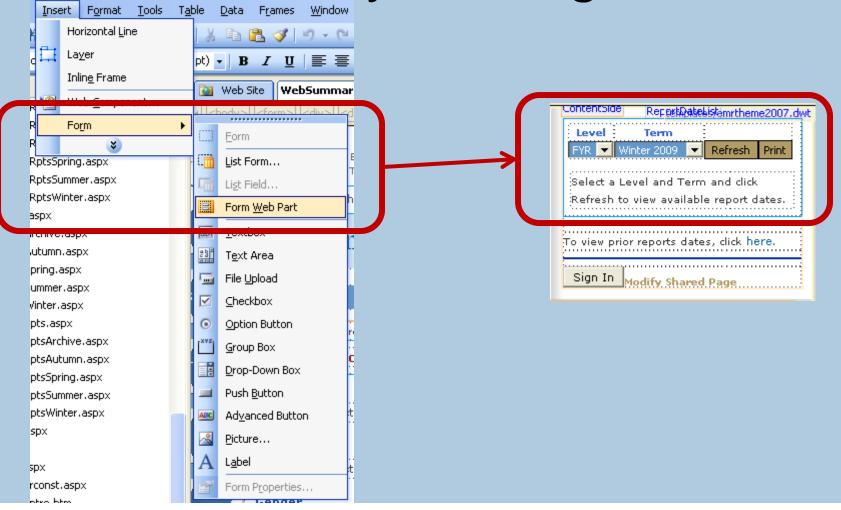
Grand Total

	Inquiries				Applications				Admits				Deposits			
	Final	YTD	Current	9/6	Final	YTD	Current	%	Final	YTD	Current	%	Final	YTD	Current	%
Unduplicated Total	3,003	1,626	2,977	83.1%	393	306	151	-50.7%	38	43	35	-18.6%	10	9	8	-11.1%
Rates					13.1%	18.8%	5.1%		9.7%	14.1%	23.2%		26.3%	20.9%	22.9%	

College	College														
Inquiries				Applications				Admits				Deposits			
	Final YTD	Current	%	Final	YTD	Current	%	Final	YTD	Current	%	Final	YTD	Current	%
Commerce	727 431	526	22.0%	105	88	43	-51.1%	9	12	9	-25.0%	4	3	2	-33.3%
Rates				14.4%	20.4%	8.2%		8.6%	13.6%	20.9%		44.4%	25.0%	22.2%	
Communication	195 87	167	92.0%	15	15	16	6.7%	0	3	4	33.3%	0	1	1	0.0%
Rates				7.7%	17.2%	9.6%		0.0%	20.0%	25.0%		0.0%	33.3%	25.0%	
Computing and Digital	365 252	352	39.7%	58	42	20	-52.4%	3	3	2	-33.3%	1	1	1	0.0%



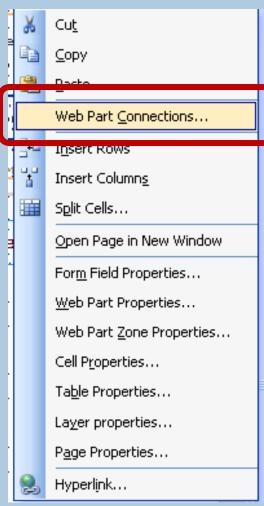
Form web parts are created to supply filtering data





Web Part Connections to pass form web part data to data view

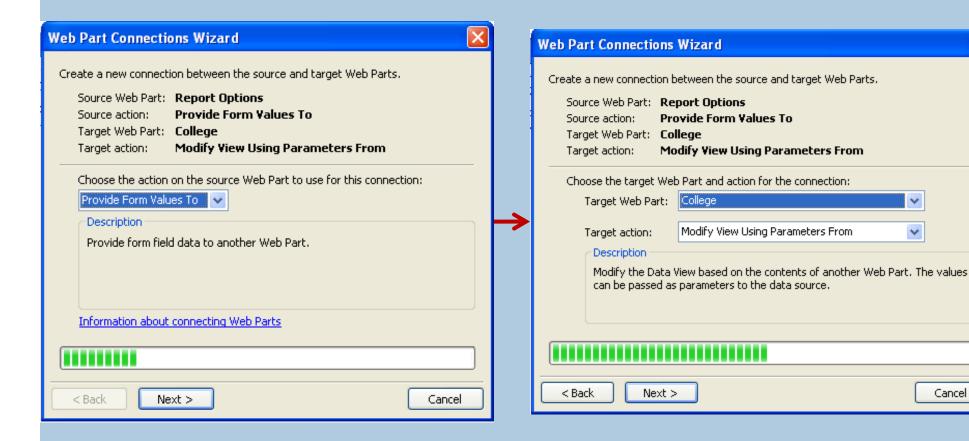




Cancel

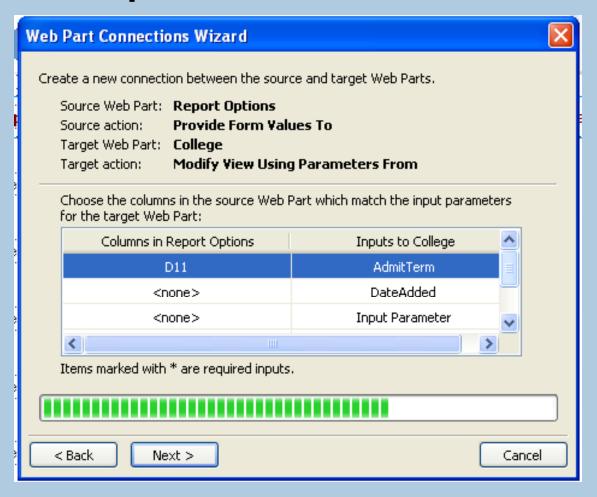


Web part connections to pass form web part data to data view





Web part connections to pass form web part data to data view

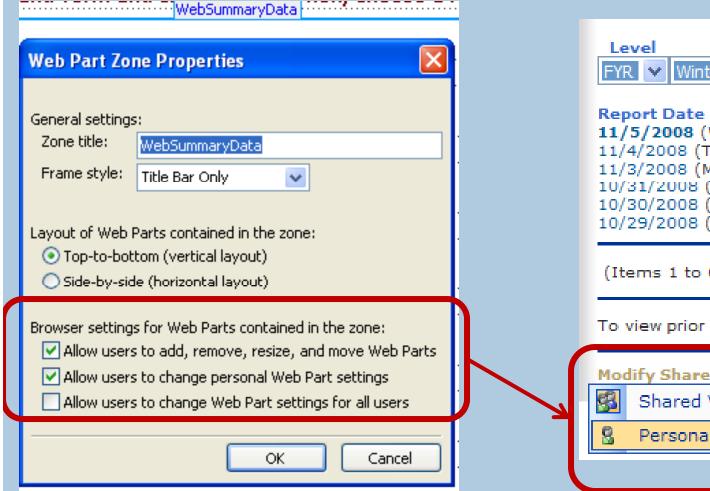


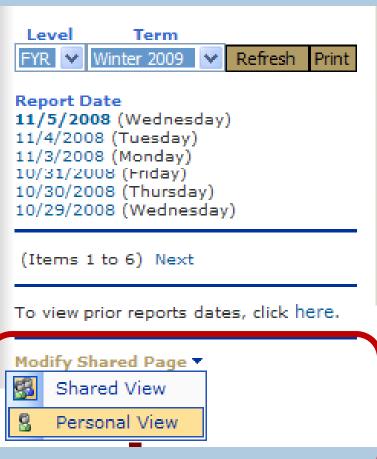
User-only view allows users to customize page layout





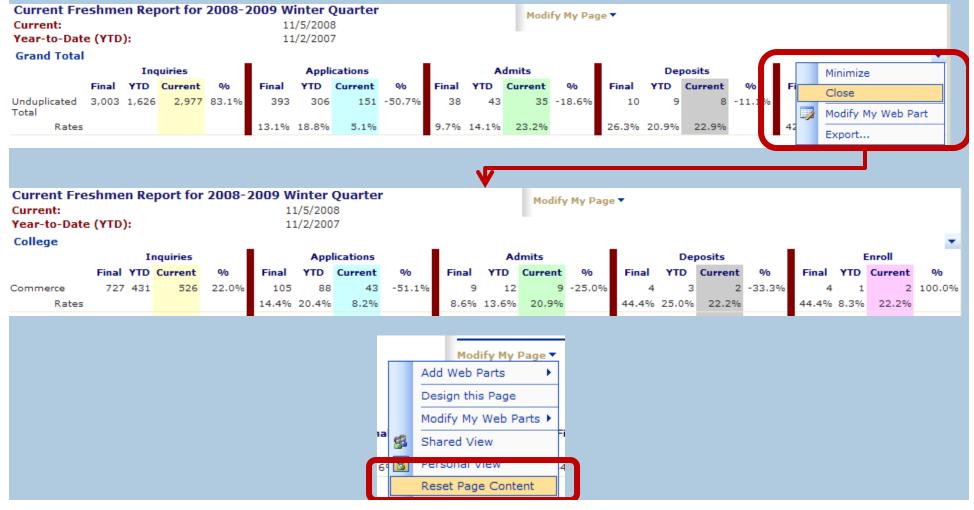
Two views to a SharePoint page: shared and user





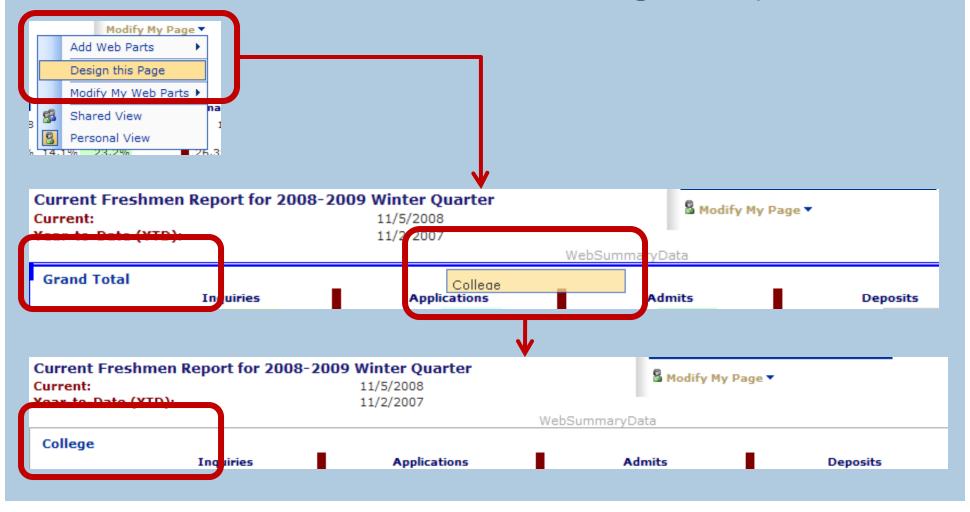


In user view, users can add web parts and control page layout





In user view, users can add web parts and control page layout





Screen captures never do justice...





SharePoint is 3-in-1 solution for report collaboration and sharing

For more information or a copy of this presentation:

Edward Schaefer

eschaefe@depaul.edu

Thank you for your time!